

September 17-23, 2022

September 17-23, 2022

TABLE OF CONTENTS

Key Metrics	3
Trend Graphs	4
Health District Vaccination Clinics	6

September 17-23, 2022

KEY METRICS

COVID-19 Community Threat Level

Low

Total Cases 80,175 Total Fatalities
899

Vaccines Administered 338,553

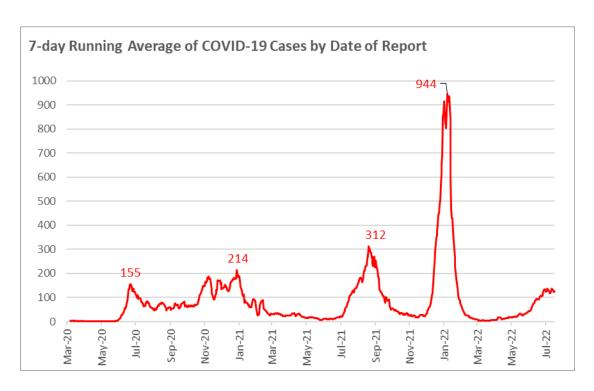
Hospitalization Rate in TSA M 2.26%

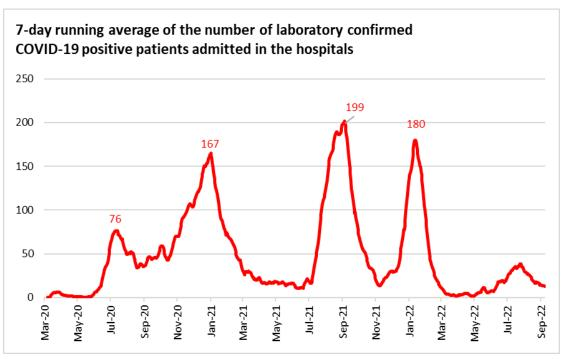
	September 10-16,	September 17-23,	Percent Change from previous		
	2022	2022	week to this week		
REPORTED CASES					
New Cases	450	341	-31%		
Confirmed Cases	180	149			
Probable Cases	270	192			
7-day average number of cases per day	61	44	-39%		
7-day incidence rate per 100k per day	24	17	-41%		
HOSPITAL ADMISSIONS AND FATALITIES					
7-day average number of Lab confirmed COVID-19 patients admitted in the hospitals	14	13	-7%		
New Fatalities	0	0	No change		

^{*}Testing data and positivity rate can be found on the $\underline{\text{COVIDWaco.com}}$ website.

September 17-23, 2022

TRENDS GRAPHS

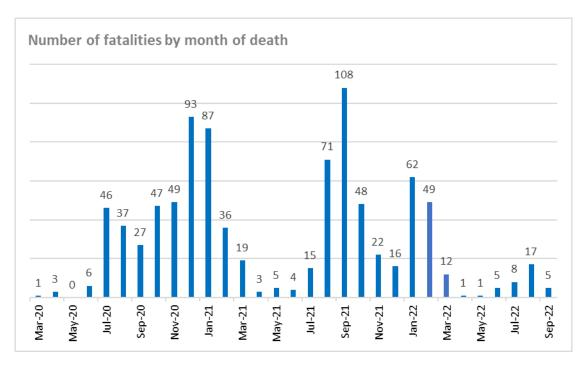


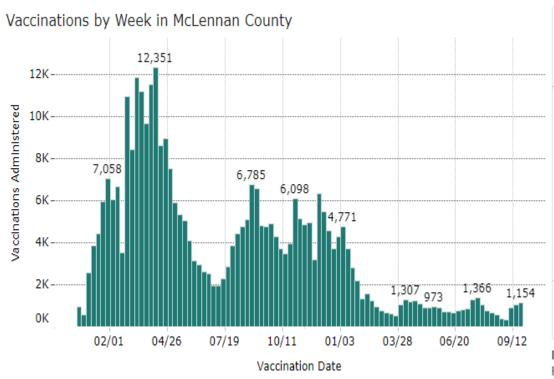


COVID-19 Weekly Status Report

September 17-23, 2022

TRENDS GRAPHS



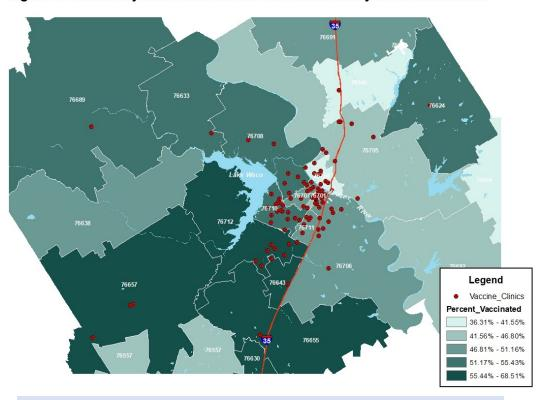


Additional data can be found on covidwaco.com

September 17-23, 2022

HEALTH DISTRICT VACCINATION CLINICS

Figure 4. Community-based Vaccination Clinics Hosted by the Health District



Row Labels	Count of Clinics Hosted	Total Doses Given
Church	72	1260
City/County Campus	34	393
Community Center	13	192
Community Event	46	683
First Responders	8	85
FQHC	2	17
Homeless Shelters	9	135
Hospitals	3	30
Jails	11	. 343
Libraries	2	28
Manufacturing/Private Employer	149	2650
Non-Profits	53	631
Other	54	765
School	2	54
Schools	237	7320
(blank)		47983
Grand Total	695	62569