Waco Police Department

2022 Crime Overview & New Initiatives





Presented By: Sheryl D. Victorian, Ph.D. Chief of Police

Agenda

- 2022 End of Year Crime Statistics
- Results of the implementation of our VCSR plan
- New Initiatives









Overall Crime Trends

Performance Indicators

Violent Crime:

YTD '22 vs '21: -8%

Non-Violent Crime:

YTD '22 vs '21: -6%

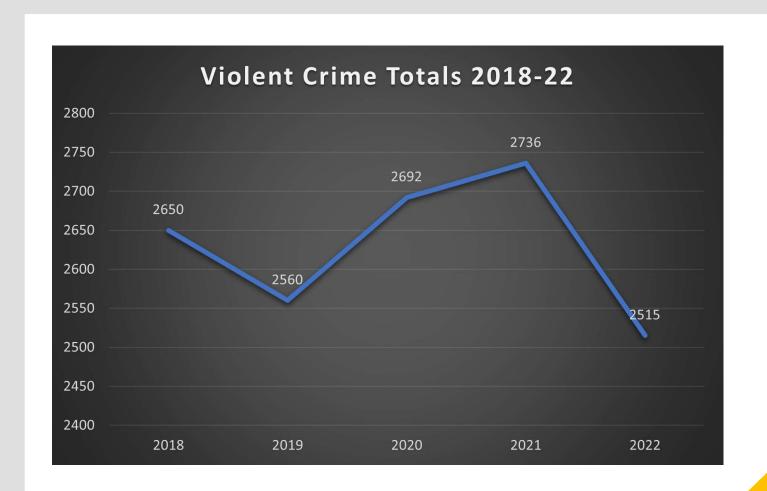
Overall Crime:

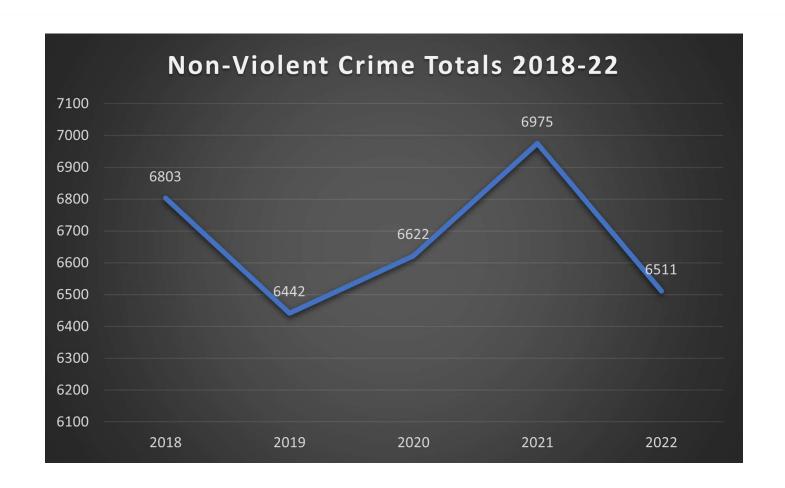
YTD '22 vs '21: -7%



^{*}Table does not include non-criminal homicides such as self-defense or homicides referred to a Grand Jury, Grand Jury referrals will be added if an indictment is made and determined the homicide was a criminal act.









Waco Police Department 3115 Pine Ave Waco, TX 76708 Monthly/Year to Date Crime Statistics



WACO, TX	<u>Dec-21</u>	<u>Dec-22</u>	% Change	YTD 2021	YTD 2022	% Change
Murder	0	1		16	15	-6%
Sexual Assault	18	15	-17%	171	162	-5%
Robbery	23	6	-74%	169	113	-33%
Assault	186	147	12158	2,374	2,225	-6%
Violent Crimes Total:	227	169	-26%	2,730	2,515	-8%
Burglary of Hab/Bldg/Mach	72	46	-36%	804	711	-12%
Burglary of Motor Vehicle	124	59	-52%	1,191	996	-16%
Theft/Fraud	260	187	-28%	2,761	2,865	4%
Narcotics Offense	58	49	-16%	679	639	-6%
Criminal Mischief	70	59	16%	1,044	897	-14%
Vehicle Stolen	24	22	-8%	479	403	-16%
Non-Violent Crimes Total:	608	422	-31%	6,958	6,511	-5%
Grand Total:	835	591	-29%	9,688	9,026	.7%

^{*} This report encompasses four violent crimes (Murder, Sexual Assault, Robbery and Assault) and six non-violent crimes (Burg of Hab/Bldg/Mach, Burg of Motor Vehicle, Theft/Fraud, Criminal Mischief, Narcotics Offense and Vehicle Stolen). If a crime is not listed for a particular neighborhood; it did not occur during the given date ranges.



^{*} Statistics reported do not reflect victim and/or suspect count. If no percent change is shown, the previous year or month had zero crimes resulting in an undefined equation.

^{*} Green represents decrease in crime, represents no change and Red represents an increase in crime.

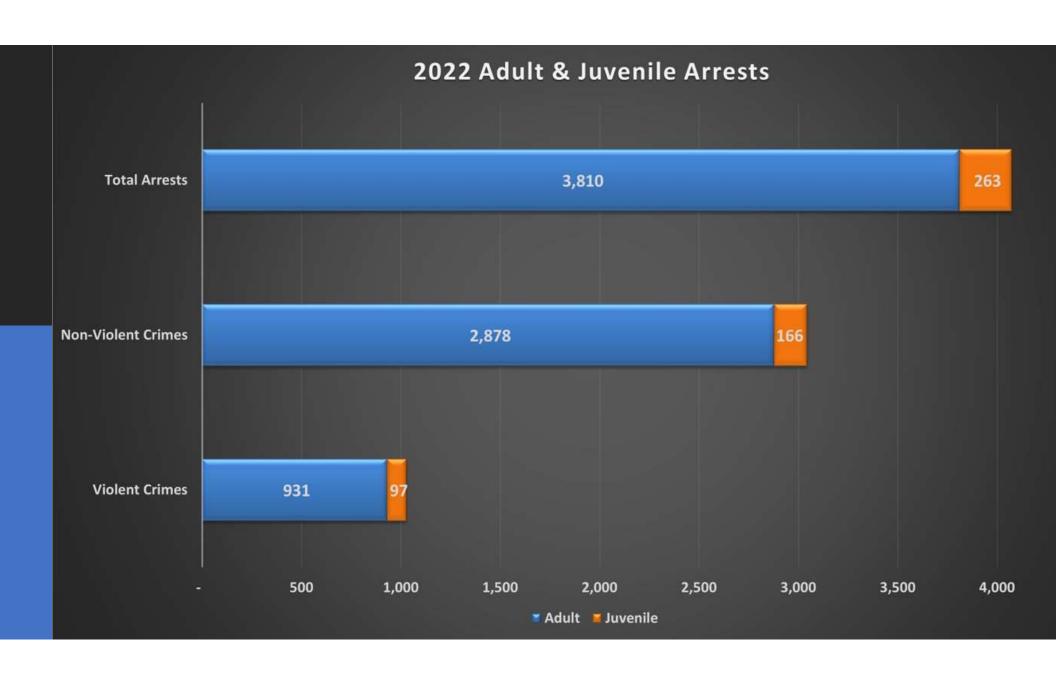
^{*}This crime report is intended to be an overview of crime in Waco, Texas. Attempts to draw conclusions or to conduct comparisons against stats from other agencies should be avoided. Crime classifications can change throughout the life of the investigation and therefore these stats are only accurate on the date that this report is generated.

Violent Crime Strategic Response Initiatives









2022 Firearm Property Summary Total Firearms Reported Lost or Stolen 308 Total Firearms Recovered* 556

*Figure represents firearms collected as evidence, found property, safe keeping, and recovered stolen.













Texas Anti-Gang Office (TAG)





Prevention & Intervention













Social Resource Program Supervisor









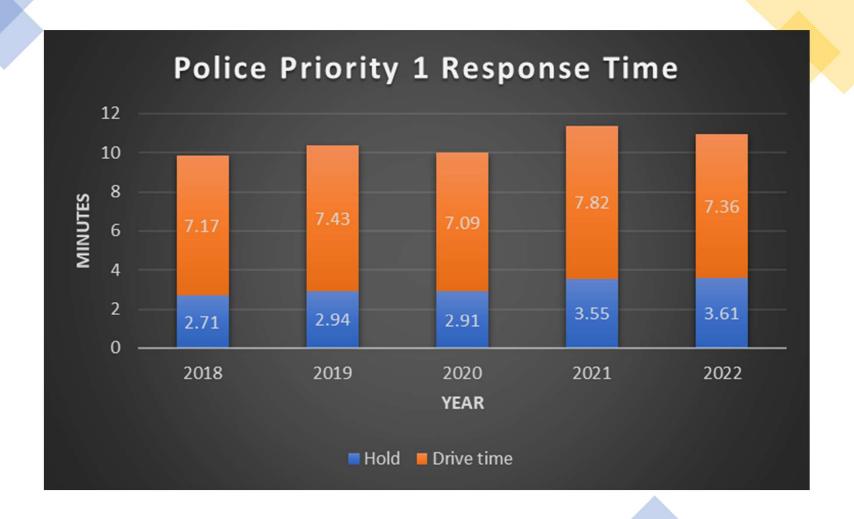


We're HIRING









Follow US – Waco Police Department

Facebook: Waco Police Department

https://m.facebook.com/WacoPoliceDepartment/?refsrc=deprecated& rdr

Twitter: @WacoPolice

https://twitter.com/WacoPolice?ref_src=twsrc%5Egoogle%7Ctwcamp%5Eserp%

7Ctwgr%5Eauthor

YouTube: Waco Police Department

https://youtube.com/@wacopolicedepartment7653

Instagram: @WacoPolice

https://www.instagram.com/wacopolice/?hl=en

PODCAST: Waco PD on the BEAT

https://waco-pd-on-the-beat.castos.com/



THANK YOU!!



"The Safety of OUR City is dependent on the PARTNERSHIPS between the Police and the Residents of Waco."

Chief Sheryl D. Victorian, Ph.D.