PUBLIC WORKS DEPARTMENT

Pavement Management Program Update



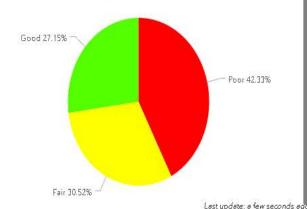
Current Average PCI Score




Original PCI Score 51.4 (3/7/2016)

Last update: a few seconds ag

Percentage by Condition









PCI Score: 65 - 100

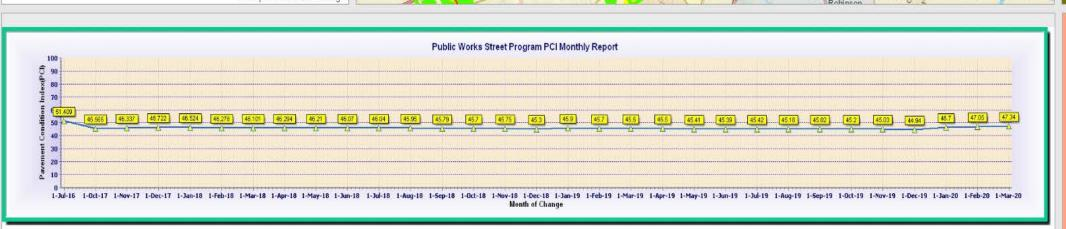
Last update: a few seconds ago

Miles Of Streets In Fair Condition



PCI Score: 40 - 65

Last undata: a fau cacando

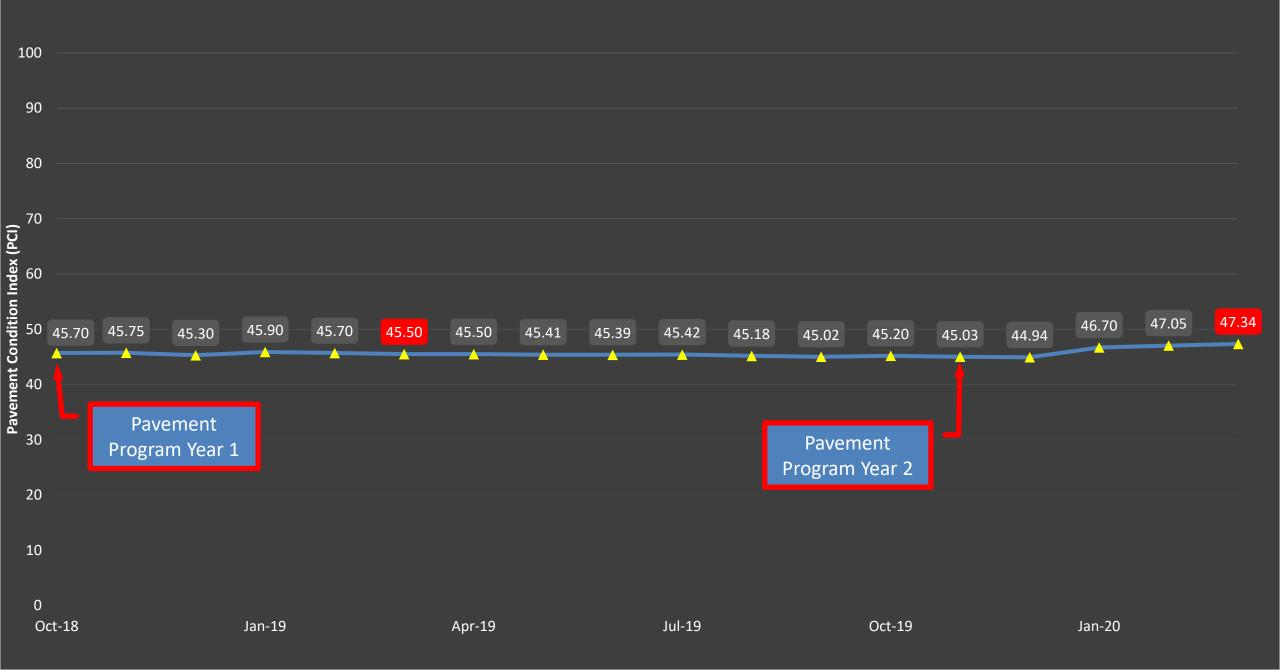


Miles Of Streets In Poor Condition

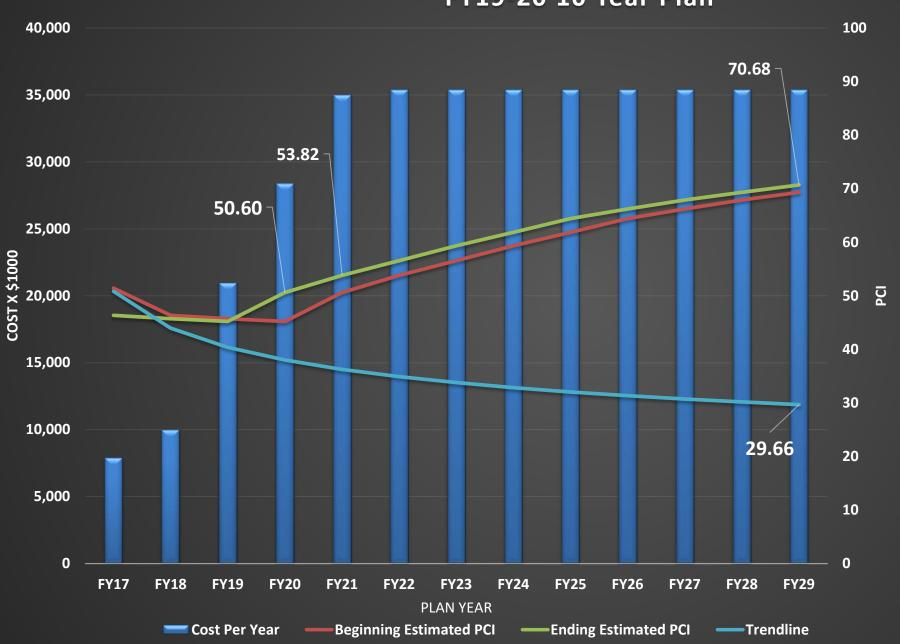


PCI Score: 0 - 40

Public Works Street Program PCI Monthly Report



Pavement Management Program FY19-20 10 Year Plan





City of Waco Streets 2020 Street Operations

- City Street Operations Routine Maintenance
 - Crack Seal
 - Base Repair/Utility (
 - Curb and Gutter Reg
 - Surface Replacemen
 - Storm Drainage Mai
 - ADA Title III Complia
 - Street Sweeping Ro
- 2019 City Wide C
 - 48.3 Street Miles
 - 500,000 lbs Sealant
 - 350,000 Sealant Contract
 - 150,000 Sealant COW Operations Staff
 - Estimate \$1,000,000 Complete \$605,800



2 OPEN POSITIONS

SR ENGINEER

SR HEAVY EQUIPMENT OPERATOR







Street Operations Highlights

Work Order Task

FY 2018-19 FY 2019-20 (12 Months) (Projected)

Drainage Channel Clea Drainage Channel Spoi

Drainage Pipe Cleaned

626.3 Centerline Miles of Streets

Crack Seal Pounds of Material	179,275	180,540
Crack Seal Miles	35	52
Concrete Cubic Yards	1,757	1,414
Potholes Repaired	7,421	3,114
Utility Cuts Repaired	539	318



City of Waco Streets 2020 Preservation Projects

- 2020 Street Preservation Microsurface and Slurry Seal
 - 25.5 Street M
 - Construction
 - Street Operat
- 2020 Street
 - 2.8 Street Mi
 - Construction

2020 STREET PRESERVATION
MICROSURFACE AND SLURRY SEAL

- 25.5 STREET MILES
- CONSTRUCTION BID \$2,479,320 (STREETS)
- Construction March 2020
- Council District III and V
- Street Operations Prep Work









City of Waco Streets 2020 Preservation Projects

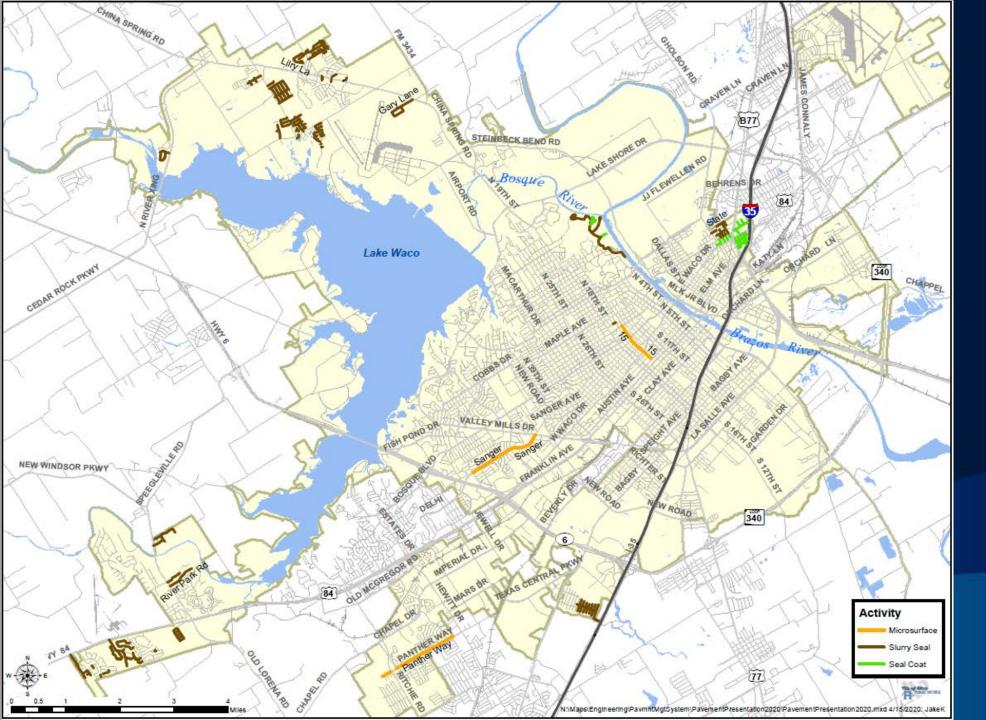
- 2020 Street Preservation Microsurface and Slurry Seal
 - 25.5 Street Miles
 - Construction Est
 - Street Operation
- 2020 Street Pro
 - 2.8 Street Miles
 - Construction Est
 - Street Operations Prep Work

2020 STREET PRESERVATION SEAL COAT

- 2.8 STREET MILES
- CONSTRUCTION BID \$566,381 (STREETS)
- CONSTRUCTION APRIL 2020
- COUNCIL DISTRICT I









City of Waco Streets 2020 Combination Projects

- 5th Street Improvements (CP&Y Design)
 - 1.1 Street Mile
 - 59 ADA Curb F
 - Water, Sewer,
 - Construction E
- 4th Street Impro
 - 1.1 Street Miles
 - Estimated 20 ADA Ramps
 - Water, Sewer, and Storm
 - Construction Estimate \$11,70

5TH STREET IMPROVEMENTS

- 1.1 STREET MILES
- CONSTRUCTION BID \$3,323,929 (STREETS)
- Construction June 2020
- Council Districts II and IV





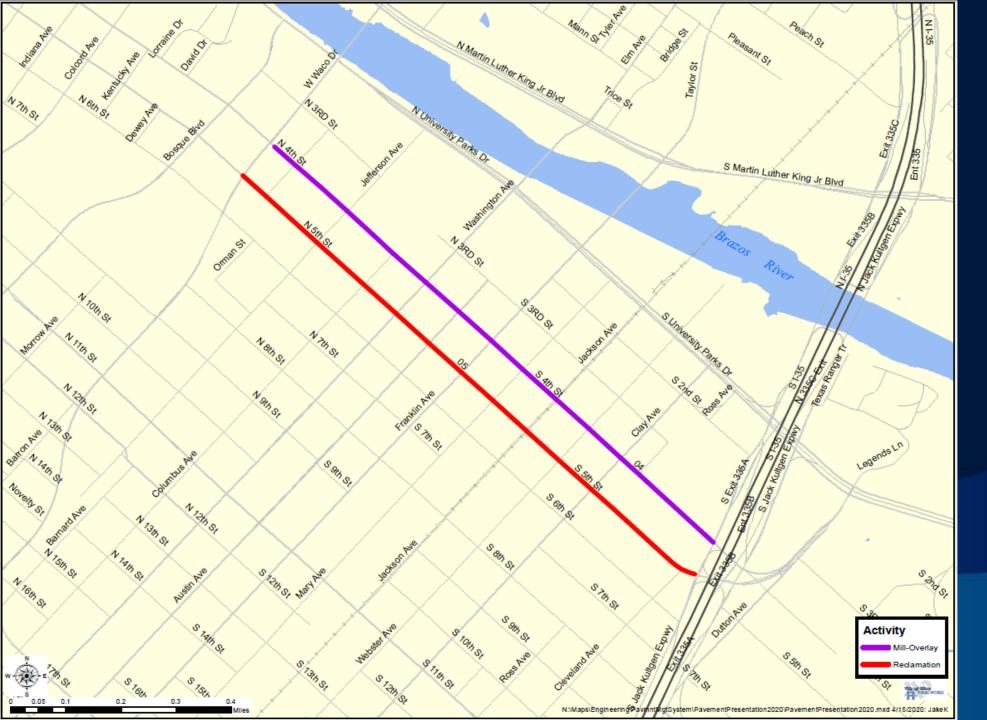
City of Waco Streets 2020 Combination Projects

- 5th Street Improvements (CP&Y Design)
 - 1.1 Street Mile
 - 59 ADA Curb I
 - Water, Sewer,
 - Construction
- 4th Street Impr
 - 1.1 Street Miles
 - Estimated 20 ADA Ramps
 - Water, Sewer, and Storm
 - Construction Estimate \$11,700,000

4TH STREET IMPROVEMENTS

- 1.1 STREET MILES
- Preliminary Design \$266,473
- CONSTRUCTION ESTIMATE \$4,762,000 (STREETS)
- CONSTRUCTION APRIL 2022
- COUNCIL DISTRICTS II AND IV







City of Waco Streets 2020 Mill and Overlay Projects

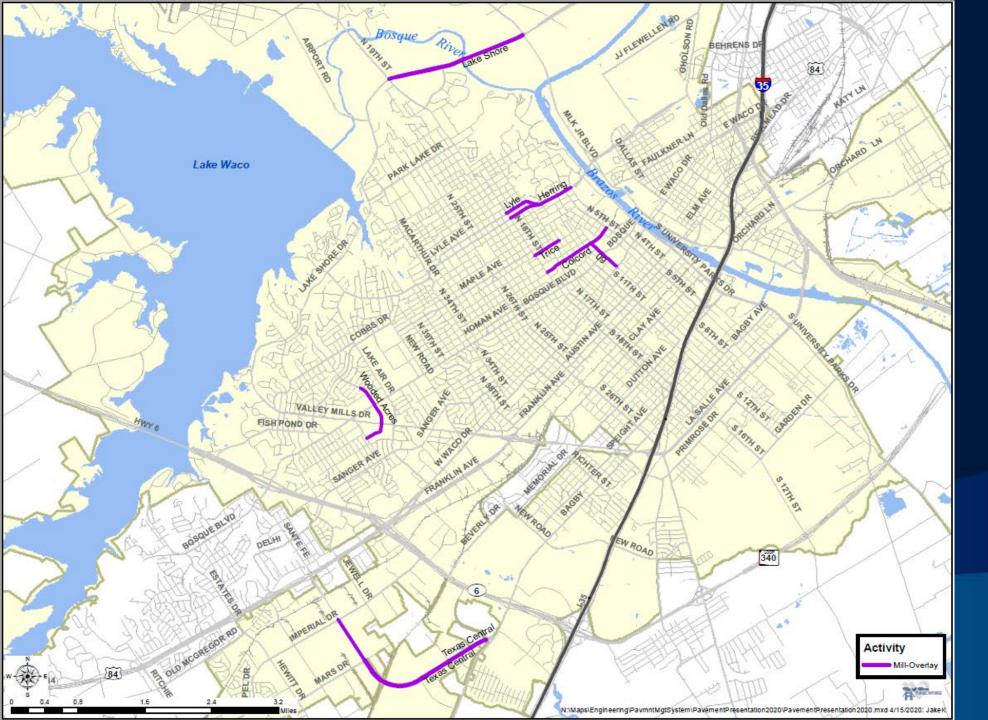
- 2019 Mill and Overlay Phase 2 (In-House Design)
 - 7.7 Street Miles
 - 40 Curb Ramps
 - Construction Es
- Lake Shore Dr. II
 - 3.4 Street Miles
 - 5 Curb Ramps

2019 MILL AND OVERLAY PHASE 2

- **7.7 STREET MILES**
- CONSTRUCTION ESTIMATE \$3,440,000 (STREETS)
- CONSTRUCTION JUNE 2020
- ALL COUNCIL DISTRICTS



- Construction Estimate Streets \$1,891,000
- Texas Central Parkway Improvements (In-House Design)
 - 4.1 Street Miles
 - Construction Estimate Streets \$3,100,000





City of Waco Streets 2020 Mill and Overlay Projects

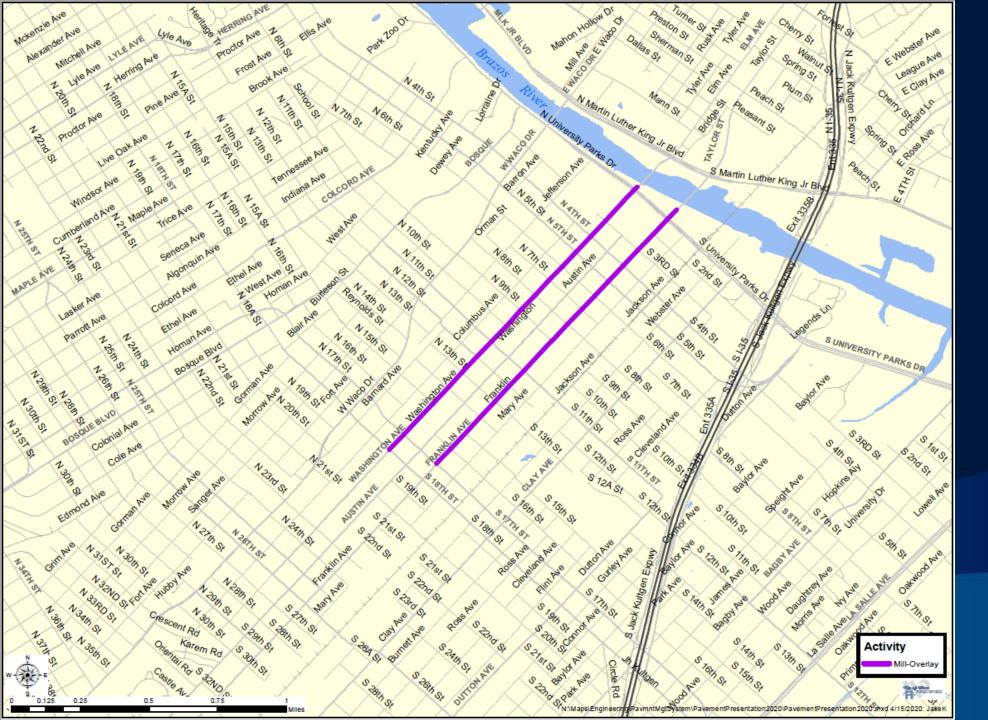
- Washington Ave. Conversion (Walker Partners)
 - 1.4 Stre
 - 50 ADA
 - Two Wa
 - Constru

FRANKLIN AVENUE IMPROVEMENTS

- 1.4 STREET MILES
- CONSTRUCTION ESTIMATE \$2,100,000 (STREETS)
- CONSTRUCTION APRIL 2021
- COUNCIL DISTRICTS II AND IV



- Franklin
 - 1.4 Street Miles
 - Estimated 50 ADA Ramps
 - Two Way Conversion
 - Construction Estimate \$4,500,000





City of Waco Streets 2020 Reclamation Projects

2019 Street Reclamation (In-House Design)

- 3.4 Str

Constr

• 2019 Str

3.3 Str

- 15 AD

Constr

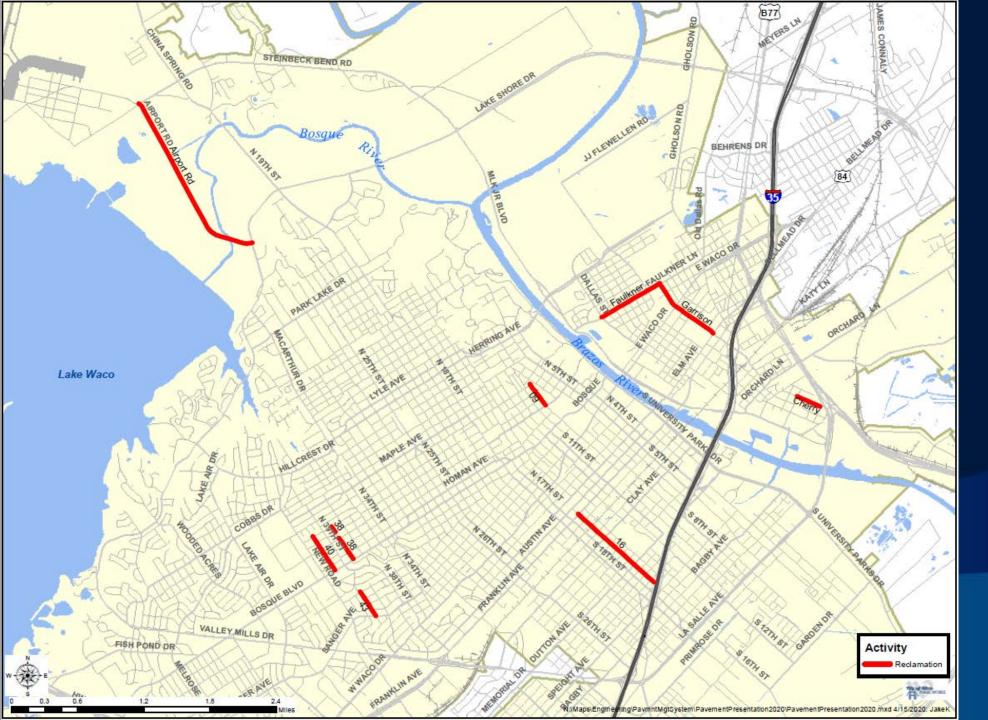
2019 CITYWIDE

STREET RECLAMATION PHASE 2

- 3.3 STREET MILES
- 30% Design (In-House Design)
- CONSTRUCTION ESTIMATE STREETS \$3,000,000
- CONSTRUCTION OCTOBER 2020
- Council Districts II and IV



- Airport Road Reclamation (In-House Design)
 - 1.8 Street Miles
 - Construction Estimate Streets \$3,919,000



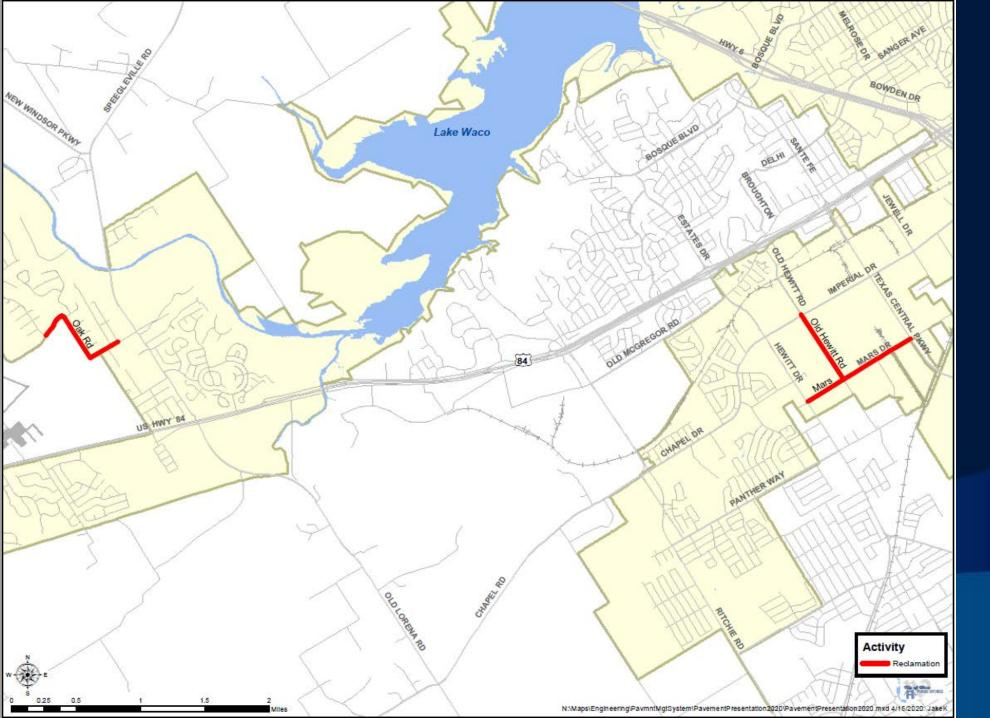


City of Waco Streets 2020 Reclamation Projects

- Oak Road Improvements (LAN Design)
 - 0.9 Street
 - Construction
 - Includes D
- Mars Drive a
 - 1.6 Street |

- OAK ROAD DRAINAGE AND STREET IMPROVEMENTS
 - **0.9 STREET MILES**
 - 100% Design (LAN)
 - CONSTRUCTION ESTIMATE \$1,321,500 (STREETS)
 - CONSTRUCTION AUGUST 2020
 - COUNCIL DISTRICT V
- Construction Estimate \$9,300,000
- Additional Funding Being Pursued







City of Waco Streets 2020 Street and Utility Projects

- Dutton Avenue Improvements (KPA Engineers Design)
 - 1.1 Stre
 - 16 ADA
 - − Water, §
 - Constru
- Harris Cre
 - 0.7 Stre

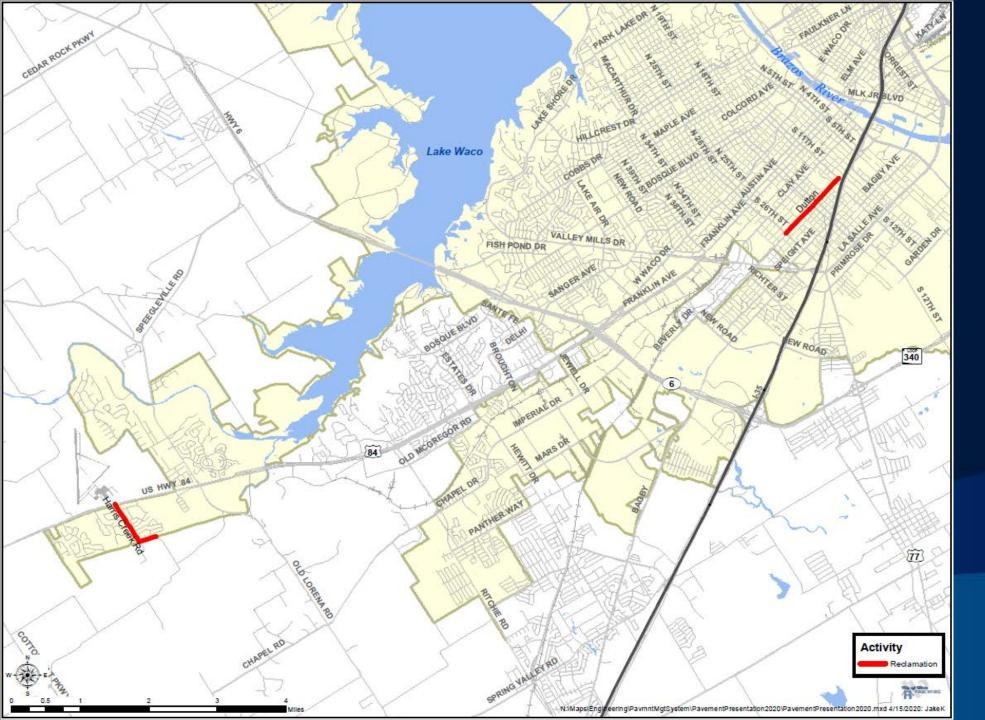
DUTTON AVENUE IMPROVEMENTS

- 1.1 STREET MILES
- CONSTRUCTION ESTIMATE \$1,550,200 (STREETS)
- Construction July 2020
- COUNCIL DISTRICT II



Better Streets WACO

- Water, Sewer, and Storm
- Construction Estimate \$7,100





City of Waco Streets



City of Waco Streets



City of Waco Streets



City of Waco Streets 2019 Completed Streets Highlights



City of Waco								
2021 - 2025 Funded Capital Improvement Program: Streets								
Project Number	Project Name	2021 Budget	2022 Estimate	2023 Estimate	2024 Estimate	2025 Estimate	2021-2025 TOTAL	
21STR20001	Streets Pavement Program - Preservation	3,400,000	3,400,000	3,40(2020 – 20 Paveme		17,000,000	
21STR20002	Street Pavement Program – Mill & Overlay Street Pavement Program -	22,800,000	16,60		Managem Progran	OC	78,000,000	
21STR20003	Reclamation	8.800.000	15,000,000	16,000	\$35,000,0		80,000,000	
21SM81001		650.000			-		- 650,000	
21STR20008	Elm Avenue Utility Rail Removal	686,000					- 686,000	
	Mann Street Expansion	395,000	1		2020 – 20 TBD	021	- 395,000	
	Dallas St. (Herring Ave. to Elm Ave.) - Street, Utility, and Stor Rehabilitation	4,000,000		Fu	inding Disc \$6,531,0		- 4,000,000	
	TASA MKT RTT (Phase 2) -	1,450,000			- 30,331 ,0		- 1,450,000	
	ADA Transition Plan Improvements	250,000		250,000	250,000	250,000		
	TOTAL	\$ 42,431,000	\$ 35,250,000	\$ 35,250,000	\$ 35,250,000	\$ 35,250,000	\$185,471,000	



	Budget Year 2017	Budget Year 2018	Budget Year 2019 Program Year #1	Budget Year 2020 Program Year #2	Budget Year 2021 Program Year #3
のというというない	7.9 M	10.0 M	21.0 M	28.4 M	35.0 M
	Pavement Management	Pavement Management	Pavement Management	Pavement Management	Pavement Management

Program

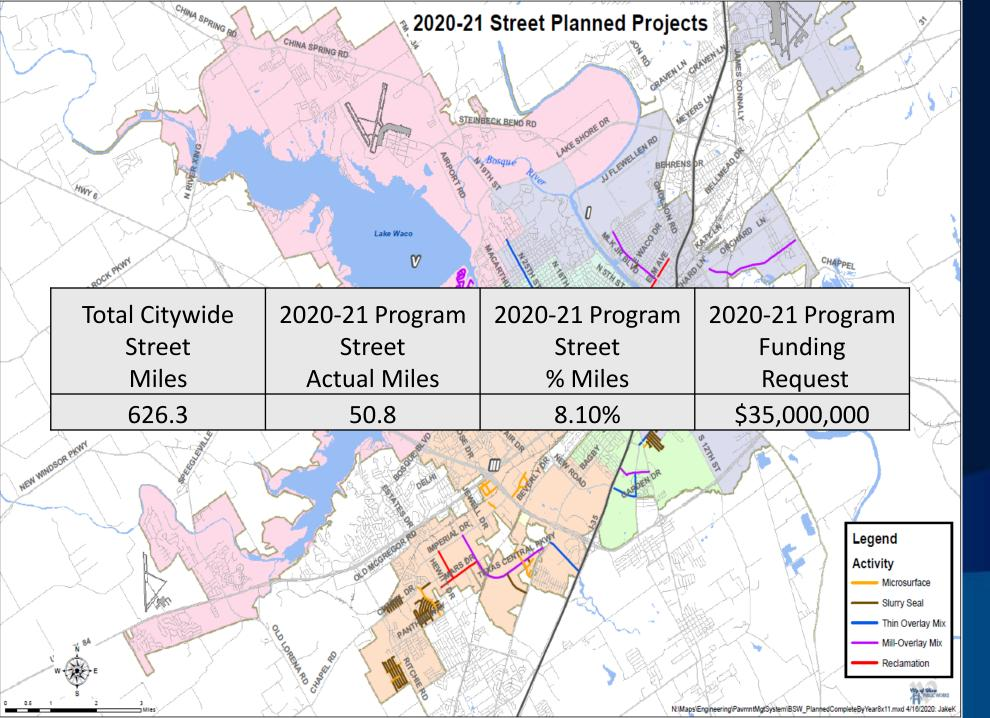
Program

Program

Program

Program







PUBLIC WORKS DEPARTMENT

Pavement Management Program Questions?

